

2

Incoming 3rd Grade

Summer Reading Project

Hooray summer is here! You worked hard in 2nd grade and should be proud of your efforts. In preparation for 3rd grade, it's important that you keep on reading throughout the summer months.


For your summer reading project, you will need to complete the following:

- Select and read one chapter book from the reading series titled Field Trip Mysteries by Steve Brezenoff. These digital books can be found for free on myON which can be accessed through the student portal via "Schoology".
 {Please see the attached step by step directions.}
- Complete the 4 journal entries that have been provided.
 All entries must be completed by YOU (the student),
 written neatly, and answered in complete sentences.
- Upon returning to school, you will take an AR test on the Field Trip Mysteries book you selected.

Enjoy your break! We look forward to seeing you at the start of the 2024-2025 school year.

Sincerely, **The Third Grade Team**

This is a sample of some of the Field Trip Mysteries books found on myON:



Name _____ Date: ____ Title_____ Author_ **Journal Entry #1** Choose a character from the book. What character traits would you use to describe this character? Use text evidence to support your answer. Journal Entry #2 Write a summary of the book. The summary must include the name of the main character(s), the setting, and what happened in the beginning, middle, and end of the book.


	J 100 0100	•17~ •		• 17/0	•m•	• ••	0.400		• / // •
フ・・	•								•
•					Entry #3				•
•	Would y	ou recom	mend t	his book	to a frie	nd? Expl	ain why	or why	not.
	Rem	nember to	give a	good re	ason the	it suppor	ts your (answer.	
	 								
				Journal	Entry #4				
	Draw	and cold	or an illu:		=	avorite p	art of th	ne story.	
	Then on t								
		on't forg				_			
					1	,			
ш									
ш									
ш									
ш									
ш									
- 11									
L									
L									
L									
_ _									
_ 									
_ _ _									
_ 									



How to Access myON

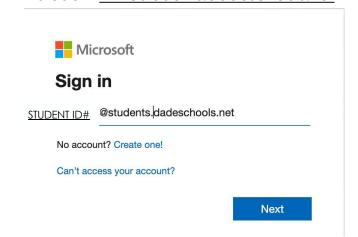


Step 1 – Go to dadeschools.net and access the student portal. Then click on the "Schoology" icon.



Step 2 – Sign into Microsoft using your child's school email.

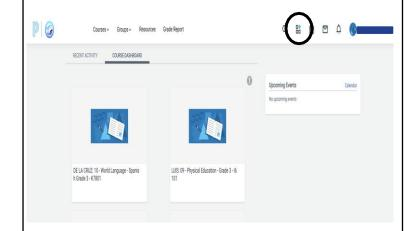
Student ID#@students.dadeschools.net



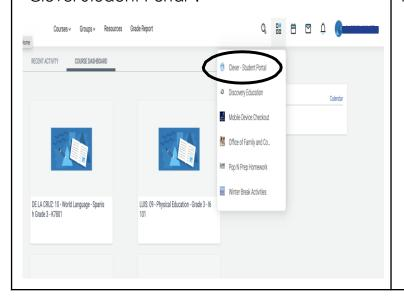
Step 3 – Enter your child's password.




Step 4 – In Schoology, click on the "waffle" at the top.



Step 5 – On the drop down menu select "Clever Student Portal".



Step 6 – Click on the Renaissance app from the list of available apps.

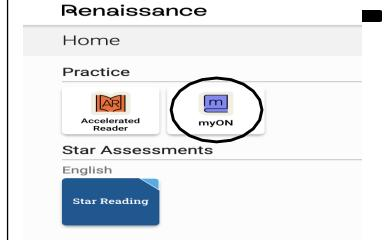




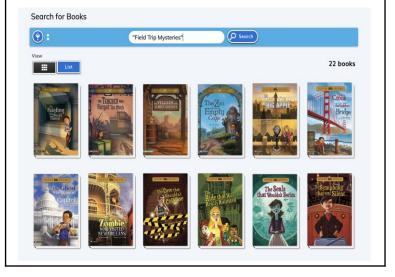
How to Access myON



Step 7 – When Renaissance loads, click on "myON".



Step 9 – Select one of the Field Trip Mysteries book to read.



Step 8 – Once in myON, type "Field Trip Mysteries" (*including the quotation marks*) in the search bar and hit enter.

